

Delivering Hybrid Adjustable Rate Mortgage Loans (Hybrid ARM Loans) in C&DTM

Multifamily Acquisitions

|--|



Table of Contents

3
3
4
4
6
3
5

Note: Click on the relevant section in the Contents table above to be navigated there.



Hybrid Adjustable Rate Mortgage Loans (Hybrid ARM Loans)

This job aid will assist the Lender in delivering data for a Hybrid ARM Loan in the Multifamily C&D[™] system. For more information on Hybrid ARM Loans, please see Part III, Chapter 13 of the Guide.

What is a Hybrid ARM Loan?

A Hybrid ARM Loan is a Mortgage Loan with a total term of 30 years, comprised of an initial term during which interest accrues at a fixed rate, after which the Mortgage Loan automatically converts to accrue interest at an adjustable rate for the remaining term. Three Hybrid ARM Loan options are available:

- 5 year initial fixed rate term followed by a 25 year adjustable rate term (Pre-Review only);
- 7 year initial fixed rate term followed by a 23 year adjustable rate term; and
- 10 year initial fixed rate term followed by a 20 year adjustable rate term.



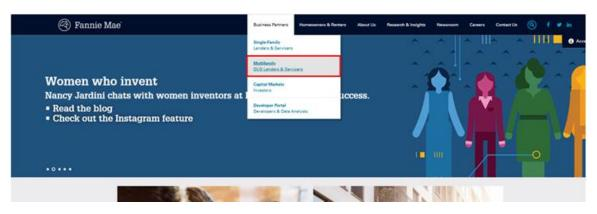
Registering the Mortgage Loan in C&D

The commitment process section will detail how to navigate to the Multifamily Committing and Delivery system (C&D) and register a Mortgage Loan within the C&D application.

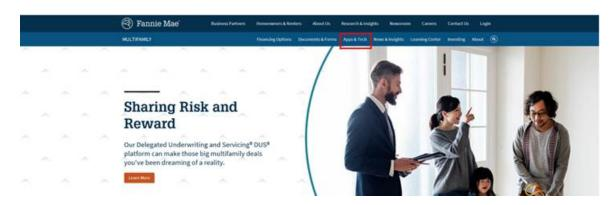
Navigating to C&D

1. Go to Fannie Mae's website: http://www.fanniemae.com/portal/index.html

Click on the "Business Partners" dropdown, and then select "Multifamily."

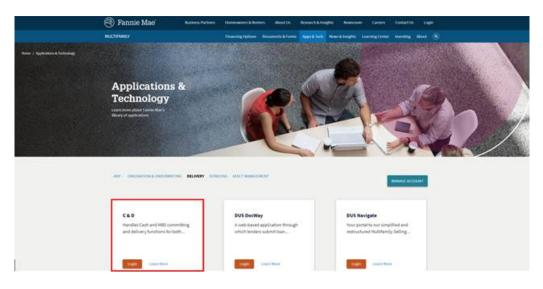


2. Click on "Apps & Tech".





3. Under "Applications", click on "C&D."



4. Log in using credentials. Please see the Lender Roles section at the end of this job aid.

Sign On						
The user ID or password that you entered is incorrect. Please check the spelling and try again.						
USERNAME						
* REQUIRED						
PASSWORD						
* REQUIRED						
Sign On						
Need Help With Your User ID or Password?						



Mortgage Loan Registration

 In order to submit a Commitment for confirmation by Fannie Mae, the Mortgage Loan must first be registered. In the dropdown, select "Create New Deal". This will take you to the deal registration page. As an alternative to manually registering a deal, Commitment Integration from DUS Gateway can be utilized to pre-populate a subset of data on the Registration/Contacts Information screen. *Note: If you have a portfolio deal, each deal must be registered individually.*



2. Once in the "Deal Registration" page, fill out all applicable fields. Fields that have the symbol "+" next to the text boxes and dropdowns are required to be completed. If left blank, the system will not allow deal registration. After information is entered, click "Register Deal" and "Validate this Page".

Note: The email entered in the "Seller Contact Email" field will be receiving any and all system notifications pertaining to the Commitment of the Mortgage Loan.

The definition for each field can be obtained by hovering the mouse cursor over the data field name.

			Registration	Contacts Information		
			Register Deal	Reset Cancel		
Deal Information						
Date Registered				Deal Last Updated		
Deal ID				Seller Deal ID		
Fannie Mae Seller Name & Number	+ Select		×		_	
Deal Name	+					
Seller Information						
Seller Contact Name	+			Seller Contact E-mail	+	
Seller Contact Phone	+			Seller Contact Fax		
NAM Information		and the second sec		104 THEO1041 F.S.		
NAM Name	* Select	V		NAM Phone		
NAM E-mail						
			Register Deal	Reset Cancel		

- Seller Deal ID: A short name or number that the lender assigns to identify the transaction
- Fannie Mae Seller Name & Number: A number assigned by Fannie Mae to identify the institution that sold the Mortgage Loan to Fannie Mae. This number may be different from the Servicer Number.
- Deal Name: A name assigned to the Lender to identify a Fannie Mae transaction.
- Seller Contact Name: The name of the contact at the lender's office.
- Seller Contact E-mail: The e-mail address of the contact at the lender's office.
- **Seller Contact Phone**: The phone number of the primary business office of the applicable participant or its nominee.
- Seller Contact Fax: The fax number of the contact the lender's office.
- NAM Name: The name of the Fannie Mae representative assigned to manage the lender relationship



3. After successful Validation of deal registration, click on the "Commitments" button. Click on the dropdown next to "Add Commitment." This will display six different options. The options relevant to Hybrid Arm Loans are: "Cash" and "MBS". Select the appropriate execution type.

Regis	ter Commitments	Collateral Participa	ants Hedges Loa	ans Bonds	s Financing	g Options Change Req	uests			
						Commitments				
Delete Select		Execution Type	Commitment Amount (\$)	Comr Expir	nitment	Commitment	Commitment	Commitment State	Associated Seller Loan Number	Commitment Type
					Add Comm	itment: Select	~			

- 4. Create a Commitment
 - (a) Complete the following sections of the "Commitment" page (fields listed pertain to the Hybrid ARM Loan data submission):
 - (i) Pricing Attributes

Pricing Attributes					
Execution Type	MBS	•	Green Financing Type	+	
Delivery Channel Type (Definition)	+		Structured Facility Management Deal ID	(Go to Structured Facility Mana	agement System)
Tier / Level	+	1	Tier Drop Eligible?	+ Yes	
Pricing Structure (Information)	+		Lender / Fannie Mae Pricing Waiver?		
Additional Debt?	+	1	Supplemental		
				If Supplemental: Supplemental Lien Position Supplemental Associated with an Exercising Tier Dropping Option? (Prior lien must be tier drop eligib)	
Loan Purpose	+				
	If Refinance:				
	Existing Loan Holder : Fannie Mae Refinance Type : Lender Refinance Type : Other Refinance Type : If Other :				
	If Conversion:				
	Conversion Type :				
	Old Fannie Mae Loan Number:				
	(Go to HCD C	ore)			
Property Type (<u>Definition</u>)	+		Underwritten to Standards Described in the DUS Guide Pt. III Chap. 92	+	
Other Attributes (Select	Early Rate Lock Moderate	Rehab	Bifurcated S	tructure In	dependent Living (IL)
all applicable)	Streamlined Rate Lock Substantia	al Rehab	DUS Split	A	ssisted Living (AL)
	Single Asset Substitution New Cons	truction	FHA/VA/RH	S Gov't Insured/Guaranteed 🗌 A	Izheimer's (ALZH)
		Mezzanine	Multifamily F		killed Nursing Facility SNF)
	Small Loan Interest R Subsidy	eduction Payment (IR	P) Multifamily E	Bridge Loan	-

- **Supplemental**: Not a Supplemental this is a first Lien (A Supplemental Mortgage Loan may not be underwritten as a Hybrid ARM Loan, and any Property securing a Hybrid ARM Loan is not eligible for a subsequent Supplemental Mortgage Loan)
- Underwritten to Standards: If the Mortgage Loan is underwritten as a Small Mortgage Loan per Part III, Chapter 9 of the Guide, select the "Y/N" indicator for whether it was "Underwritten to Standards Described in the DUS Guide Pt. III, Chap. 9?"Small Loan: Check box if applicable.

(ii) Commitment Details

Commitment Details			
+ Types of Commitment Variances/Waivers	Non-Delegated Insurance Waivers	DUS Gateway Deal ID	+
variatices/vvalvers	Non-Delegated Legal Waivers		
	Other Guide Waivers		
	Underwriting Standards Variances		
	None		
Commitment Amount (\$)	+	Interest Type	+
	Check box if Large Loan		
	Check box if ASAP+		
	POC?		
Investor Price (%)	+	Fannie Mae Participation (%)	+ 100.0000
Interest Only?	+	Interest Accrual Method	+
	# of months		
Original Term of Loan (months)	+	Amortization Term (months)	+
Est. LTV at Commitment (%) (Combined if	+	Est. DSCR at Commitment (Combined	+
Supplemental)		if Supplemental)	
		(Definition)	
Cross Default / Cross Collateralize	+		
Current Interest Rate (%)	+	Servicing Fee Rate (%)	+
Guaranty Fee Rate (%)	+	Lender Pass Through Rate (%)	0.00000
Date of Trade (mm/dd/yyyy)	+	Original Book Entry Date	+
Is Fannie Mae the Investor/Buyer of the Security?	+	Trader (Investor)	+

- Interest Type: Variable
- Interest Accrual Method: Actual/360
- Original Term of Loan (months): 360


(iii) ARM Attributes (Interest Type = Variable)

ARM Attributes (Interest Ty	pe = Variable)	_						
ARM Plan Number	+ Choose ARM Pla	in						
ARM Plan Attributes	Rate Adjustment Index	ARM Plan Version	Rate Change Frequency (months)	nt Change ncy (months)		Rate Change Maximum Decrease (%)	Payment Change Maximum Increase (%)	Payment Change Maximum Decrease (%)
Original Note Rate (%)	+							
Original Index Rate (%)	+			Mortgage Mar	gin (%)	+		
Required Net Margin (%)	+			Lifetime Maxim	num Interest Rate (%)			

- ARM Plan Number: Click on the "Choose ARM Plan" button and select "04934".
- Original Index Rate (%): The index during the adjustable rate term is the 30-Day Average SOFR Rate, using a 1-day look back period in accordance with the 04934 Hybrid ARM Loan Plan.
- Mortgage Margin (%): The sum of (i) 1.15%, plus (ii) the Guaranty Fee Rate in effect at Rate Lock, plus (ii) the Servicing Fee Rate in effect at Rate Lock.
- Lifetime Maximum Interest Rate (%): Is the maximum lifetime interest rate on the Hybrid ARM Loan during the adjustable rate period, which is capped at (i) the interest rate during the fixed rate period, plus (ii) 5.0%.



- (b) On a Hybrid ARM Loan, the entire adjustable rate loan term is Open, with no Prepayment Premium due. Prepayment premium options include either standard yield maintenance or graduated prepayment premium (also known as declining prepayment). Examples of graduated options are below.
 - (i) 5 Year Fixed Rate Term and 25 Year Variable Rate Term Example. (*Note: Graduated Prepayment Premium (Declining Prepayment Premium)* **IS** an allowable value in the drop down).



Prepayment Protection Type and + Please select from the list be Other Prepayment & Defeasan	low. Sele	ction of O	ther Prepa	ayment Options will require additi	onal data entry. (<u>Prep</u>	ayment F	Protection)		
+ Prepayment Protection Types	and Defe	asance: (O	Check <u>all</u> t	that apply. At least one Prepayme	nt Protection Type is req	uired.)			
Prepayment Lockout			🗌 FeeMai	intenance	Defeasance E	ligibility F	Period		
Yield Maintenance				Prepayment Premium					
Declining Premium	_			payment Premium (Open Period)					
	From Month	To Month	(months)	Other					
Prepayment Protection Type									
Declining Premium	1	60		Declining Premium Schedule Inc	luding 1% Prepay OR		ear Schedul		
			-	3-yr Select 3-yr Schedule ∨	_	Delete		То	Prepayment Rate
				5-yr 5-4-3-2-1 ✓			Month	Month	(%)
				7-yr Select 7-yr Schedule V					
				10-yr Select 10-yr Schedule	\sim	Add N	lew Row	Delete Sele	cted
No Prepayment Premium (Open Period)	61	360		N/A					

(ii) 10 Year Fixed Rate Term and 20 Year Variable Rate Term Example:

Pro	payment Schedule, Acquisition System and Disclosure
30 year loan term – 10 year	fixed rate term, and 20 year variable rate term (see print screen below):
 <u>Declining Premium</u>: 	
o From Month I	ield: 1;
 <u>To Month Field</u> 	<u>d</u> : 120;
 <u>No Prepayment Premi</u> 	um (Open Period):
 From Month I 	<u>Field:</u> 121;
o To Month Fie	<u>d</u> : 360;
 Lender will need to en 	ter into the Acquisition System (see print screen below):
	4-3-3-2-2-1-1" from drop down box beside the "10 yr. Prepayment Protection g Premium Schedule" field.
DUS Disclose (Annex A, UI,	Download Data File) will display:
<u>UI</u> : Prepayment Prote	ction Box will display Prepayment Types, Terms, and End Dates.
<u>Annex A and Downlo</u>	ad Data files:
o Prepayment P	rovision: 5%(24), 4%(24), 3%(24), 2%(24), 1%(24), O(240)
	rovision End Date: 5%(End Date), 4%(End Date), 3%(End Date), 2%(End Date), , O(End Date)

Prepayment Protection Type and D	efeasance		
Other Prepayment & Defeasance	Options ~	Prepayment Options will require additional data entry. (Prepa	yment Protection)
Prepayment Lockout	Ļ		nce Eligibility Period
☐ Yield Maintenance		Other Prepayment Premium	
Declining Premium	5	No Prepayment Premium (Open Period)	
	From To Month Month	lerm Other (months)	
Prepayment Protection Type			
Declining Premium	1 120	Declining Premium Schedule Including 1% Prepay Ol	
		3-yr Select 3-yr Schedule ∨ 5-yr Select 5-yr Schedule ∨ 7-yr Select 7-yr Schedule ∨ 10-yr 5-5-4-4-3-3-2-2-1-1 ∨	Delete From Month To Month Prepayment Rate (%) Add New Row Delete Selected
No Prepayment Premium (Open Period)	121 360	N/A	

(iii) 10 Year Fixed Rate Term and 20 Year Variable Rate Term Example. Graduated Prepayment Premium schedule IS NOT an allowable value in the drop down. "Other Prepayment Premium" should be selected from the drop down when Prepayment Schedules are not available as options in the drop down box in C&D. Lenders will need to enter in C&D: Select "Prepayment Lockout" (if applicable); "other Prepayment Premium"; and "No Prepayment Premium (Open Period)" in the Prepayment Protection Type and Defeasance" section.

30 year lo	an term - 120 Months of Declining Premium (3-3-3-2-2-2-1-1-1-1); 240 Month Open Period (see print screen
below):	
• 0	ther Prepayment Premium:
	o From Month Field: 1;
	o To Month Field: 120;
• <u>N</u>	o Prepayment Premium (Open Period):
	o From Month Field: 121;
	o To Month Field: 360;
• 0	ther, Description - Enter the following text and see example below:
	o 3%(36), 2%(36), 1%(48), O(240)
US Disc	lose (UI, Annex A, Download Data File) will display:
	[: Prepayment Protection Box will display the text in Other, Description in Prepayment Type , the total repayment Term and final Prepayment End Date .
• A	nnex A and Download Data files: Prepayment Provision will display the text in Other, Description

Please select from the list below. Selection of Other Prepayment Options will require additional data entry. (Prepayment Protection) Other Prepayment & Defeasance Options								
+ Prepayment Protection Types and Defeasance: (Check all that apply. At least one Prepayment Protection Type is required.)								
Prepayment Lockout	Prepayment Lockout Defeasance Eligibility Period							
Yield Maintenance			C Other Prepayment Premium					
Declining Premium			☑ No Prepayment Premium (Open Period)					
	From Month	To Month	Term Other (months)					
Prepayment Protection Type								
Other Prepayment Premium	1	120	Description					
			3%(36), 2%(36), 1%(48), 0(240)					
No Prepayment Premium (Open Period)	121	360	NA					

(iv) For other 5 Year, 7 Year, and 10 Year Fixed Term Examples. See chart below showing the schedules for a Hybrid ARM Loan having an initial 5, 7, or 10 Year Loan Term with a Graduated Prepayment Premium, and the text to be entered in the "Other Prepayment Premium – Other, Description" field or refer to the <u>Entering Data For Fixed and Variable Rate Mortgage Loans with Declining Prepayment</u> <u>Premium Schedule Job Aid</u> for additional examples.

Loan Year	Schedule	Enter text in Other Prepayment Premium under Other, Description
5 Year	3-2-1-1-1	3%(12), 2%(12), 1%(36), O(300)
7 Year	5-5-4-4-3-2-1	5%(24), 4%(24), 3%(12), 2%(12), 1%(12), O(276)
7 Year	3-3-2-2-1-1-1	3%(24), 2%(24), 1%(36), O(276)
10 Year	3-3-3-2-2-1-1-1-1	3%(36), 2%(36), 1%(48), O(240)



- (c) Submit the Commitment to Fannie Mae for confirmation.
- 5. Once the Commitment is confirmed, enter/upload the other data within C&D to deliver the Mortgage Loan.
 - (a) Mortgage Loan (associate the Commitment to Mortgage Loan). Retrieve Commitment data.
 - (b) Complete "ARM Loan Details" section.

ARM Details								
ARM Plan Number								
ARM Plan Attributes	Rate Adjustment Index	ARM Plan Version	Rate Change Frequency (months)	Payment Change Frequency (monthe	s) Maximum Increase N	Rate Change Maximum Decrease %)	Maximum Increase (%)	Payment Change Maximum Decrease (%)
Original Index Rate (%)					Original Note Rate (%)			
Required Net Margin (%)					Mortgage Margin (%)			
Lifetime Maximum Interest Rate (%)					Lifetime Minimum Interest Rate (%)	+]	
Negative Amortization?	+ ~			L.	Negative Amortization Limi (%)			
Loan Recast?	+ · ~			1	Recast Frequency (months	5)		
Interest Rate Change Index Look Back (days)	+				Interest Rate and Payment Change Index Look Back (days)			
Original P&I Payment Per	+				Convertible?	+ 🔿 🗸		
Note (\$)						Eligibility Start Date Eligibility End Date Eligibility Term (mo	(mm/dd/yyyy)	
First Interest Rate Change Date (mm/dd/yyyy)	+				Next Interest Rate Change Date (mm/dd/yyyy)	+ .		
First Payment Change Date (mm/dd/vvvv)	+				Next Payment Change Date (mm/dd/yyyy)			
Rate Rounding Method	+	\sim			Rate Rounding Factor (%)	Select If Other, then		

- **ARM Plan Number**: Confirm is 04934.
- Loan Recast?: Yes
- Recast Frequency (months): 6
- Interest Rate Change Index Look Back (days): 1
- Convertible?: No
- First Interest Rate Change Date: Is one month greater than the "Prepayment End Date".
- Next Interest Rate Change Date: Is the same as the "First Interest Rate Change Date".
- First Interest Rate Change Date: Is always the first day of the month.
- First Payment Change Date: Is one month greater than the "First Interest Rate Change Date".
- Next Payment Change Date: Is the same as the "First Payment Change Date".
- Next Payment Change Date: Is always the first day of the month.
- (c) Complete "Property" details section (associate Property to Mortgage Loan).
- (d) Complete "Participant" detail section (associate Participant(s) to Mortgage Loan).
- (e) Complete "Hedge" detail section, if applicable (associate to Mortgage Loan).
- (f) Complete "Financing Options" detail section (Cash Funding or MBS Pool). Each Mortgage Loan is associated to an individual Pool.
- (g) Submit the Mortgage Loan data to Fannie Mae for certification.
- (h) Submit the Loan Documents to Fannie Mae for certification.



(i) Fannie Mae will certify the Loan Documents. Contact the Multifamily Certification & Custody team for additional information (<u>mailto: multifamcert_team@fanniemae.com</u>).



Special Characters Not Allowed in C&D

The sections highlighted in red are the characters not allowed in C&D.

Dec	: Hex	Oct Char	Description	Dec	Hex	0ct	Char	Description	Dec	Hex	Oct	Char	Description	Dec	Hex	0ct	Char	Description
0	00	000 ^@	Null (NUL)	32	20	040		Space	64	40	100	@	Commercial at/At sign	96	60	140	`	Grave accent
1	01	001 ^A	Start of heading (SOH)	33	21	041	!	Exclamation mark	65	41	101	А	Latin capital letter A	97	61	141	а	Latin small letter a
2	02	002 ^B	Start of text (STX)	34	22	042		Quotation mark/Double quote	66	42	102	В	Latin capital letter B	98	62	142	b	Latin small letter b
3	03	003 ^C	End of text (ETX)	35	23	043	#	Number sign	67	43	103	С	Latin capital letter C	99	63	143	с	Latin small letter c
4	04	004 ^D	End of transmission (EOT)	36	24	044	\$	Dollar sign	68	44	104	D	Latin capital letter D	100	64	144	d	Latin small letter d
5	05	005 ^E	Enquiry (ENQ)	37	25	045	%	Percent sign	69	45	105		Latin capital letter E	101	65	145	e	Latin small letter e
6	06	006 ^F	Acknowledge (ACK)	38	26	046	&	Ampersand	70	46	106	F	Latin capital letter F	102		146	f	Latin small letter f
7	07	007 ^G	Bell (BEL)	39	27	047	1.00	Apostrophe/Single quote	71	47	107	G	Latin capital letter G	103	67	147	g	Latin small letter g
8	08	010 ^H	Backspace (BS)	40	28	050	(Left parenthesis	72	48	110	Н	Latin capital letter H	104	68	150	h	Latin small letter h
9	09	011 ^I	Horizontal tab (HT)	41	29	051)	Right parenthesis	73	49	111	1	Latin capital letter I	105	69	151	i	Latin small letter i
10	0A	012 ^J	Line feed (LF)	42	2A	052	*	Asterisk	74	4A	112	J	Latin capital letter J	106		152	j	Latin small letter j
11	OB	013 ^K	Vertical tab (VT)	43	2B	053	+	Plus sign	75	4B	113	K	Latin capital letter K	107	6B	153	k	Latin small letter k
12	0C	014 ^L	New page/form feed (FF)	44	2C	054	,	Comma	76	4C	114	L	Latin capital letter L	108	6C	154	l	Latin small letter l
13	0D	015 ^M	Carriage return (CR)	45	2D	055	-	Hyphen/Minus	77	4D	115	М	Latin capital letter M	109	6D	155	m	Latin small letter m
14	0E	016 ^N	Shift out (SO)	46	2E	056		Full stop/Period	78	4E	116	Ν	Latin capital letter N	110	6E	156	n	Latin small letter n
15	OF	017 ^0	Shift in (SI)	47	2F	057	/	Solidus/Slash	79	4F	117	0	Latin capital letter O	111	6F	157	0	Latin small letter o
16	10	020 ^P	Data link escape (DLE)	48	30	060	0	Digit zero	80	50	120	Р	Latin capital letter P	112	70	160	р	Latin small letter p
17	11	021 ^Q	Device control 1 (DC1)	49	31	061	1	Digit one	81	51	121	Q	Latin capital letter Q	113	71	161	q	Latin small letter q
18	12	022 ^R	Device control 2 (DC2)	50	32	062	2	Digit two	82	52	122	R	Latin capital letter R	114	72	162	r	Latin small letter r
19	13	023 ^S	Device control 3 (DC3)	51	33	063	3	Digit three	83	53	123	S	Latin capital letter S	115	73	163	s	Latin small letter s
20	14	024 ^T	Device control 4 (DC4)	52	34	064	4	Digit four	84	54	124	Т	Latin capital letter T	116	74	164	t	Latin small letter t
21	15	025 ^U	Negative acknowledge (NAK)	53	35	065	5	Digit five	85	55	125	U	Latin capital letter U	117	75	165	u	Latin small letter u
22	16	026 ^V	Synchronous idle (SYN)	54		066	6	Digit six	86	56	126		Latin capital letter V	118		166	v	Latin small letter v
23	17	027 ^W	End of transmission block (ETB)	55	37	067	7	Digit seven	87	57	127	W	Latin capital letter W	119	77	167	w	Latin small letter w
24	18	030 ^X	Cancel (CAN)	56	38	070	8	Digit eight	88	58	130	Х	Latin capital letter X	120	78	170	х	Latin small letter x
25	19	031 ^Y	End of medium (EM)	57	39	071	9	Digit nine	89	59	131	Y	Latin capital letter Y	121	79	171	у	Latin small letter y
26	1A	032 ^Z	Substitute (SUB)	58	3A	072	:	Colon	90	5A	132	Z	Latin capital letter Z	122	7A	172	z	Latin small letter z
27	1B	033 ^[Escape (ESC)	59	3B	073	;	Semicolon	91	5B	133	[Left square bracket	123	7B	173	{	Left curly bracket
28	1C	034 ^\	File separator (FS)	60	3C	074	<	Less-than sign	92	5C	134	\	Reverse solidus/Backslash	124	7C	174	1	Vertical line/Vertical bar
29	1D	035 ^]	Group separator (GS)	61	3D	075	=	Equal/Equality sign	93	5D	135]	Right square bracket	125	7D	175	}	Right curly bracket
30	1E	036 ^^	Record separator (RS)	62		076		Greater-than sign	94	5E	136	۸	Circumflex accent/Caret	126	_	176	~	Tilde
31	1F	037 ^_	Unit separator (US)	63	3F	077	?	Question mark	95	5F	137	_	Underscore/Low line	127	7F	177	DEL	Delete (DEL)



Lender Roles (Contact your Technology Manager)

Three security roles exist for Lenders: "View Only", "Lender Analyst", and "Lender Manager". Lenders will only have access to deals that correspond to its 5-digit Seller Loan Number but will have access to all branch numbers. The roles are outlined below.

Security roles are set up for users based on the information provided on the User Registration forms for the application. There are two main types of security roles: "View Only" and "Edit". "View Only" means users can view data but not add, modify, or delete data. With "Edit" access, users may make modifications to certain data depending on their level of access.

Lender Roles	Capabilities	Notes				
Lender View Only	View Only on all screens. Users cannot add, update or delete data, but can navigate to all screens. Can use Download action to download any/all data. Can view and generate reports.					
Lender Analyst	Users can enter data on all screens – Registration, Commitment, ASAP+ Early Funding, Loan, Pool, Participant, and Collateral. Can run ACheck, and all business validations. Can use Upload action to upload any/all data. Can use Download action to download any/all data.	Can delete Pools, Commitments, and Collateral only in proper state (i.e., nothing confirmed or submitted)				
Lender Manager	Users can enter data on all screens – Registration, Commitment, ASAP+ Early Funding, Loan, Pool, Participant, Collateral and Seller Profile. Can run ACheck, and all business validations. Can use Upload action to upload any/all data. Can use Download action to download any/all data. Can "Submit Commitment", "Submit for Securitization" and "Submit ASAP+ Early Funding Request". Can "Add Change Request" for Super User review.	Can delete Pools, Commitments, and Collateral only in proper state (i.e., nothing confirmed or submitted). Can add Payee Code Nicknames to active Payee Codes.				



Contact Information

Team	Email						
Multifamily Acquisitions (Conventional & Affordable)	mf_acquisitions@fanniemae.com						
	mf_forwards_team@fanniemae.com						
Data Change Team	SU_Requests@fanniemae.com						
Certification & Custody Team	MultifamilyCertification-Group-FWD@fanniemae.com						
Multifamily Disclosure	mfmbs_disclosureqa@fanniemae.com						
DUS DocWay	DUSDocWay_Support@fanniemae.com						
Capital Markets Operations	capmktsops_settlements@fanniemae.com						