

# **Multifamily Metro Outlook: Houston Spring 2018**

#### **Overview**

Houston's apartment market, as well as the area's economy, was heavily damaged by Harvey's flooding. But the scale of the damage is turning out to be considerably less than expected, given the scope of the devastation. Estimates vary, but well under 10 percent of the metro's units were damaged, with some estimates indicting the number to be less than 5 percent, though the damage is reportedly more concentrated in lower rent properties.

Prior to the storm, Houston's apartment market was poised for a period of easing. Concessions were rising and vacancies were growing due to voluminous new supply and a weaker job market. The storm has temporarily reversed these trends, with both vacancy and rent growth improving. Interestingly, landlords have not used the storm to dramatically raise rents; instead, many have cut concessions.

Overall, Houston has a bumpy road ahead, as the metro was in the midst of a significant slow-down due to lower energy prices but will now likely see a medium-term boom as investments in rebuilding stimulates metro.

Once the current turbulence subsides, job growth in Houston is forecasted to be above average. According to Moody's Analytics, job growth is expected to average 2.0 percent annually through 2022, compared to 0.8 percent nationally. Population growth remained above average at 1.8 percent over the past year, compared to 0.7 percent nationally, and is expected to remain at nearly twice the national average through 2022.

If oil prices do rise more significantly over the next several years, Houston will probably have to further adjust to the new energy market. While the metro is not as dependent on oil as it once was, much of the exceptional growth in the area can be tied back to demand from energy jobs.

### **Development**

Given 175,000 new households since 2010 and above average job and population growth forecasted through 2022, forrent development has probably been necessary. However, the level of development will not allow the apartment market to improve dramatically, even if the metro's economy recovers quickly from the storm and low oil prices.

According to the Dodge Pipeline, there were nearly 54,500 apartments completed since the start of 2012 and another 7,000 units underway, in addition to 16,000 units completed in 2009-2010. Currently, the Montrose-River Oaks submarket is the most active, with a total of 1,900 units underway in 8 projects.

### <u>Outlook</u>

Houston's rental market has tightened recently and will likely remain fairly stable as it recovers from Harvey. This unexpected respite from an oversupply of new units may prove to be the medicine the market needed to navigate 2018-2019 without significant deterioration of rents and vacancies. Job market growth will also likely be better than was expected a few months ago, as rebuilding creates jobs.

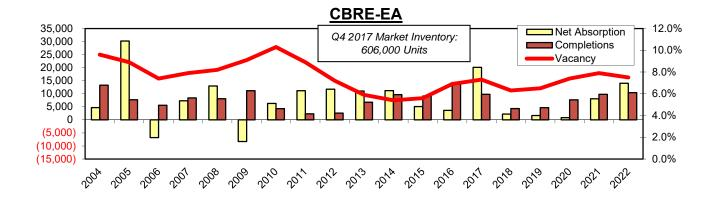
For an extended period Houston was among the top economies in the nation, and job growth in the metro is forecasted to return to nearly double the national average, with population growth similarly strong. Once the current oil price and storm shocks are history, Houston should return to being an economic leader. But ongoing apartment development will likely leave excess supply in the rental market for the long term, likely preventing it from meaningful tightening.

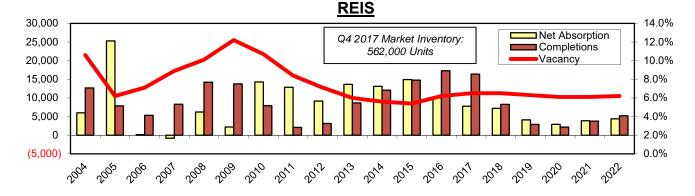


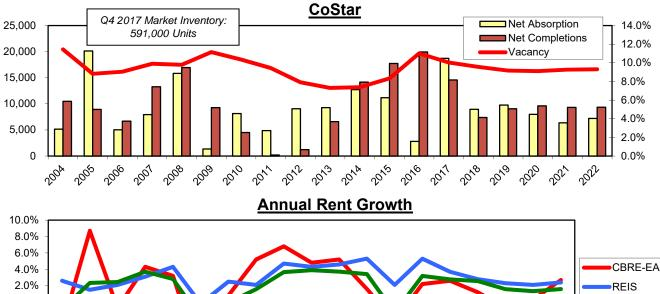
# Vacancy and Rent Composite Estimates

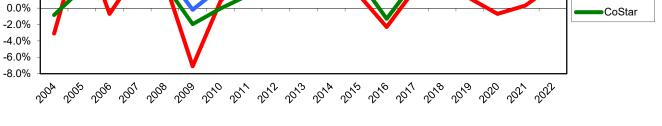
Source: Fannie Mae Multifamily and Economics Research

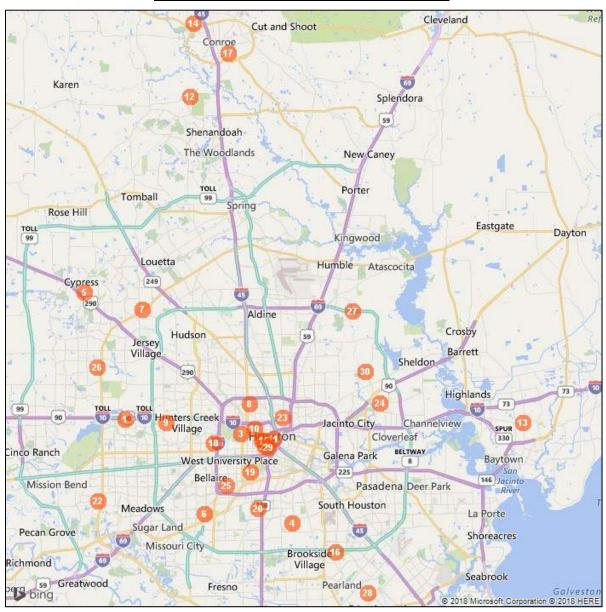












CBRE-EA Submarket	Number of Projects	Total Sq Ft (000's)	Total Units	CBRE-EA Submarket	Number of Projects	Total Sq Ft (000's)	Total Units
Baytow n/San Jacinto River East	1	348	384	Far NW/Montgomery County	3	706	740
Bear Creek/Katy	1	200	126	Fondren/Westbury	1	6	5
Braesw ood/Bellaire	2	744	763	Ft. Bend County	1	136	132
Briar Forest/Ashford	1	310	312	Galveston County	1	114	108
Briar Grove/Westchase	1	575	327	Interloop/South Houston	3	774	686

Montrose/River Oaks

North/Northeast Houston

## <u>Construction Bidding/Underway</u> (30 projects/7,000 Units/8.5 M Sq. Feet)

Cloverleaf/Channelview

Cypress/Fairbanks



# **Multifamily Metro Outlook: Houston Spring 2018**

## Fannie Mae Multifamily Economics and Market Research

Tim Komosa, Economist

## Sources Used

- AxioMetrics
- CBRE-Econometric Advisors
- Bureau of Labor Statistics
- Census Bureau
- CoStar
- Dodge Data & Analytics
- Moody's Analytics
- Real Capital Analytics
- Reis, Inc.

Opinions, analyses, estimates, forecasts, and other views of Fannie Mae's Multifamily Economics and Market Research (EMR) group included in this commentary should not be construed as indicating Fannie Mae's business prospects or expected results, are based on a number of assumptions, and are subject to change without notice. How this information affects Fannie Mae will depend on many factors. Although the EMR group bases its opinions, analyses, estimates, forecasts, and other views on information it considers reliable, it does not guarantee that the information provided in these materials is accurate, current, or suitable for any particular purpose. Changes in the assumptions or the information underlying these views could produce materially different results. The analyses, opinions, estimates, forecasts, and other views of that group as of the date indicated and do not necessarily represent the views of Fannie Mae or its management.